| ECON 001 Fall 2015 | Name (Print): | |
|------------------------|---------------------|--|
| A. Duchene | | |
| Midterm 2 | Recitation Section: | |
| November 4, 2015 | | |
| Time Limit: 60 Minutes | Name of TA: | |

Read these instructions carefully:

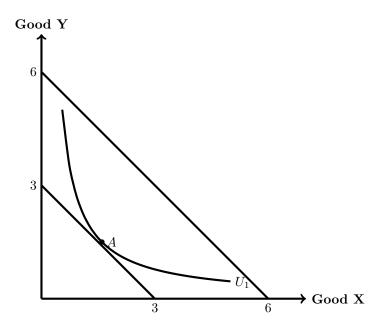
- \bullet This exam contains 10 pages (including this cover page) and 12 questions.
- This is a closed-book, closed-note exam, no calculator exam. You have 60 minutes to complete it.
- Enter all requested information on the top of each page. Do not detach the pages.
- Answer the multiple choice questions by circling the correct answer. Make sure that your answer is clearly circled or it will be marked incorrect.
- Write your answers to the other questions in the spaces provided below them. If you don't have enough space, continue on the back of the page and state clearly that you have done so.
- Do not remove any pages or add any pages. No additional paper is supplied
- Show your work when applicable. Use diagrams where appropriate and label all diagrams carefully.
- You must use a pen instead of a pencil to be eligible for remarking.
- This exam is given under the rules of Penn's Honor system.

| Question | Maximum | Grade |
|--------------|---------|-------|
| MC (Q1-10) | 36 | |
| WIC (Q1-10) | 30 | |
| 1st SA (Q11) | 32 | |
| | | |
| 2nd SA (Q12) | 32 | |
| Total | 100 | |
| | | |

| Name: | Section: | _ TA: | Page 2 of 10 |
|-------|----------|-------|--------------|
| | | | |

Multiple Choice Questions (best 9 out of 10: 36 points)

- 1. (4 points) Market supply is P = 10+0.5Q and market demand is P = 150-3Q in a perfectly competitive market. If a firm has fixed costs of 60, Variable Costs $VC = 6q^2$ and Marginal Cost MC = 15q, which of the following will be true in the short run:
 - A. The firm will be producing and making positive profits.
 - B. The firm will be producing, but making a loss.
 - C. The firm will shut down.
 - D. Not enough information to tell.
- 2. (4 points) Consider a monopoly facing zero marginal cost and charging the socially efficient price. If the firm were to raise its price by a small amount, which of the following would certainly occur?
 - I. Producer Surplus would increase
 - II. Consumer Surplus would increase
 - III. Total Revenues would decrease
 - A. I
 - B. I and II
 - C. I and III
 - D. II and III
 - E. I, II, and III
- 3. (4 points) You are told that, in a competitive market, a firm has fixed costs and is producing a quantity in the decreasing part of its ATC curve. Based solely on this information, which of the following statements must be correct?
 - I. The firm should shut down
 - II. MC is upward sloping
 - III. AVC is increasing
 - IV. MC is lower than the ATC
 - A. I, III and IV
 - B. Only IV
 - C. II and IV
 - D. I, II and III
- 4. (4 points) The graph below shows the consumption choices made by the consumer at point A (where they are on indifference curve U1) along an initial budget constraint between quantities of goods X and Y.



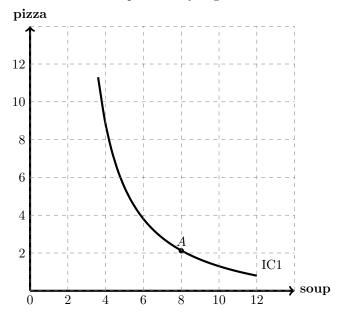
When the budget constraint switches in the way shown, we can conclude

- A. The person will consume twice as much of both goods.
- B. The person will consume more of each good.
- C. The person will consume more of one good but less of the other.
- D. The person will be twice as happy.
- E. The person will be happier.
- 5. (4 points) James has a fixed monthly budget which he spends entirely to consume pizza and beer. If the price of beer increases while the price of pizza is kept constant, James' monthly budget line will:
 - A. Move outwards in a parallel shift
 - B. Pivot to a larger intercept on the pizza axis while holding the other intercept fixed
 - C. Pivot so a smaller intercept on the beer axis while holding the other intercept fixed
 - D. Pivot both to a smaller intercept on the beer axis and to a larger intercept on the pizza axis.
- 6. (4 points) The local market currently has a monopoly that perfectly price discriminates. The monopolist faces an upward sloping marginal cost and a downward sloping demand. Now the government wants to regulate by requiring it to produce the output that would be produced if the market were perfectly competitive. Market demand is P = 10 2Q and the firm has a marginal cost function MC = 2q + 2. Assume that market demand, marginal cost and marginal revenue function are invariant to government intervention, then how would consumer surplus (CS), producer surplus (PS) and total surplus (TS) change under this regulation?
 - A. CS increases, PS decreases and TS increases;
 - B. CS increases, PS decreases and TS decreases;
 - C. CS decreases, PS increases and TS increases;
 - D. CS decreases, PS increases and TS decreases;
 - E. None of the above
- 7. (4 points) Consider a firm that survives into the long run in a perfectly competitive market. If the market price has always been fixed at $P^* = 10$ and the firm has fixed cost FC > 0, which of the following statements are consistent with this long-run observation? (Suppose this firm is in a constant cost industry.)

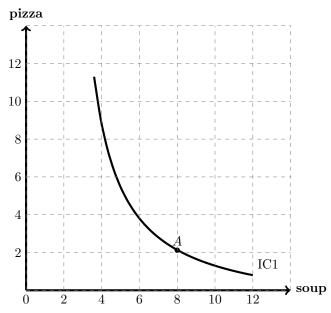
| Name: | Section: | TA: | Page 4 of 10 |
|---|---|---|--|
| I It's possible that | the minimum everege veriable | post of the firm is 8. | |
| _ | the minimum average variable of | | |
| _ | at the minimum average variable the minimum average total cost | | |
| _ | at the minimum average total c | | |
| A. I and III | at the minimum average total e | ost of the min is 12, | |
| B. II and IV | | | |
| C. III and IV | | | |
| D. I, III, and IV | τ | | |
| E. I, II, III and | | | |
| price (she can only set 5 people will buy her additional 5 people wil | of Sally's Scooters, has a mono one price). She knows that 5 p scooters at \$50, an additional ll buy her scooters at \$10. What ters is 0 and she wants to maxim | people will buy her scoot 5 people will buy her at price should Sally set | ters at \$90, an additional scooters at \$20, and an |
| A. 100 | | | |
| B. 50 | | | |
| C. 25 | | | |
| D. 10 | | | |
| ` - / | consumer with a fixed income we all goods. After an decrease in | · - | ing and restaurant meals. |
| A. Consumption | n of both goods will increase | | |
| B. Housing cons | sumption increases, but meals d | ecline | |
| C. Housing cons | sumption increases, but meals n | night decline or increase | |
| D. Meal consum | aption increases, but housing co | nsumption declines | |
| E. Meal consum | aption increases, but housing co | nsumption might increas | se or decline |
| | a perfectly competitive market $= 30 + 10q$. What is the equilib | | |
| A. 30 | | | |
| B. 50 | | | |
| C. 55 | | | |
| D. 80 | | | |
| E. 125 | | | |
| F. 140 | | | |

Short Answer Questions (64 points)

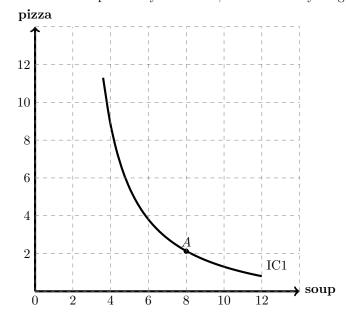
- 11. (32 points) Kelly has Y dollars to spend on soups (\$5 each) and pizzas (\$10 each). If she only buys soups, she can get 12 of them. Kelly's preference over soups and sandwiches are given in the following indifference curve (see graph below in question (b)). And it is known that Bundle A is her optimal choice.
 - (a) Without drawing a graph, find the marginal rate of substitution (MRS) at A.
 - (b) On the graph below, draw Kelly's budget line (BL1). Label the intercepts, the slope, and the coordinates of A. Explain how you get these numbers.



(c) Now the price of soups increases to \$10, and Kelly reduces her consumption of soups from 8 to 3. Call this new consumption bundle B. Draw on the graph below her new budget line (BL2), Bundle B, and the indifference curve (IC2) that B sits on. Label the intercepts, the slope, and the coordinates of B. Explain how you get these numbers.



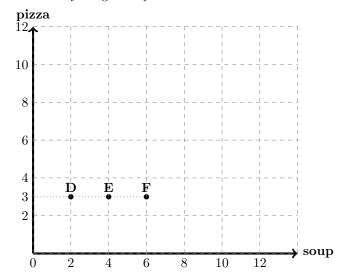
(d) Decompose the change in Kelly's consumption bundle due to this price increase into the substitution effect (SE) and the income effect (IE). You don't have to give specific numbers. Just indicate the change in bundle consumption due to the SE, as well as the change in bundle consumption due to the IE. Be sure to specify the direction of the change. Explain your answer on the graph below. Add lines and points if you need to, and label everything you draw clearly.



From now on, suppose soups and pizzas become perfect complements for Kelly, and each pizza must be consumed together with two soups.

- (e) Without drawing a graph, find the MRS at (4,1).
- (f) Plot the following indifference curves on the graph below:
 - IC1: goes though bundle D (2,3)
 - IC2: goes though bundle E (4,3)
 - IC3: goes though bundle F (6,3)

Label everything clearly.



(g) Suppose Kelly still has the same budget as before and the prices are still $P_{soup} = \$5$ and $P_{pizza} = \$10$. Find Kelly's optimal consumption bundle on the graph above. How many soups and pizzas is she consuming? Explain your answer.

| Name: | Section: | TA: | Page 8 of 10 |
|---|--|-----------------------------------|-------------------------|
| 12. (32 points) The Art Museum of P is the price of a ticket and Q The demand curve implies a m The museum has large fixed co | is the number of visitorarginal revenue curve of | rs in a year. $RMR = 200 - 0.2Q.$ | |
| (a) If the Philadelphia Art Mu would be the price of a tic | | profits, how many visite | ors would it have? What |
| | | | |
| | | | |
| | | | |
| (b) The Philadelphia Art Mu maximize revenue. If that | | | |
| | | | |
| | | | |
| | | | |

(c) The mayor of Philadelphia calls the director of the Art Museum: "Culture is a very important magnet for the tourism in our city. Moreover, my economic advisors told me we are not reaching

the efficient number of visitors." Suppose the director listens to the concerns of the mayor.

i. What is the socially (i.e. allocatively) efficient number of visitors?

Assume the Museum can perfectly distinguish between each visitor's willingness to pay.

i. Can the Museum achieve the efficient outcome? Explain