ECON 001	Name (Print):	
Fall 2017 Final Exam December 18, 2017	Recitation Section:	
Time Limit: 120 Minutes	Name of TA:	
• This exam contains 14 pages are missing.	(including this cover pa	age) and 17 questions. Check to see if any pages
\bullet The exam is scheduled for 2 l	nours.	
• This is a closed-book, closed-	note exam, no calculato	r exam.
_		e correct answer on the line at the right margin r answer is clearly written or it will be marked
*	_	he spaces provided below them. If you don't have state clearly that you have done so.
• Do not remove any pages or a	add any pages. No addi	tional paper is supplied
• Show your work when applica	able. Use diagrams when	re appropriate and label all diagrams carefully.
• You must use a pen instead of	of a pencil to be eligible	for remarking.
• This exam is given under the	rules of Penn's Honor s	system.
My signature certifies that I Academic Integrity in complet	-	the University of Pennsylvania's Code of .

Question	Maximum	Grade
MC (Q1-14)	39	
1st SA (Q15)	21	
2nd SA (Q16)	24	
3rd SA (Q17)	16	
Total	100	

Please sign here ______ Date _____

Name:	Section:	TA:	Page 2 of 14
Multiple Choice Ques	stions (best 13	out of 14: 39 p	points)
1. (3 points) Mark Zuckerberg, twill increase his paycheck by \$\frac{3}{2} a \$100 bill on the ground. Real him miss the meeting. What is A. \$997,000 B. \$993,100	1 million if he attends in aching down to pick it u	t, and take up \$5,000 vp will cost him \$2,000 vp	worth of his time. He sees of his time, and will make
			1 A
2. (3 points) In the Paradise City materials. Each day, Abe can plates or 200 cups. Suppose th Under which values of x would	produce either 200 plate at the outside world offer they take this trade?	s or 100 cups, while Sar rs them a trade at a tra	ah can produce either 100
A. Only when $x \le 0.5$ B. O D. They are likely to take this			
v	V		2 D
3. (3 points) The market for con- demand. The government has Demand curve would result in	decided to enact a per		
A. A larger decrease in quantiC. A smaller change in the principle.		smaller change in the p A larger deadweight lo	
			3. <u>B</u>
4. (3 points) Assume that the m supply. Otherwise noted, assur			
I. The government imposes	a per unit tax on apple	sellers.	
II. The government imposes	a price ceiling in the ma	arket for apples.	
III. Apple consumption creat on apple sellers.	es a positive externality	and the government in	mposes a per unit subsidy
In which of the cases could the	e market produce at the	efficient quantity?	
A. Only I B. Only II C. F. Only II and III G. All of	*	nd II E. Only I and I em	II
			4 F
5. (3 points) A firm in a perfectl in the market is \$10. The firm following statements is correct	decides to exit the indu		
I. AVC at $q = 5$ is less than	or equal to \$10		
II. ATC at $q = 5$ is less than	or equal to \$10		
A. I only B. II only C. B	oth I and II D. Neith	er I nor II	

5. **A**

Name:	Section:	TA:	Page 3 of 14
6. (3 points) Larry's Laptops Inc. with a marginal cost of $MC = Q$. equation: $P = 1500 - 2Q$. Which	Larry's Laptops face	es a demand curve cha	
I. Larry's Laptops' marginal re	evenue curve is given	by $MR = 1500 - 4Q$.	
II. Larry's Laptops charges $P =$			
III. Larry's Laptops charges $P =$	= \$900 for every lapto	p sold.	
A. Only I B. Only II C. I ar	nd III D. All of the	above E. None of	the above
			6. <u>E</u>
one iPhone M is $MC = 12Q$ and Q is in millions). How many iPhoprice should they charge per phor A. 12,500,000 iPhones M at \$150 C. 10,000,000 iPhones M at \$160	nes M should Apple pae? O each B. 12,500,0		each
			7 C
8. (3 points) NVIDIA and AMD ar unit). They can maximize their j they have incentives to deviate from produce at different quantities. In gets the second payoff.	joint total profit If the om a collusion agreen	ney collude to produce ment. Below is a matri	e a low quantity. However, ix of their profit when they
	AMD		
Low qu		ity	
NVIDIA	20, 50		
	30, 30		
I. In the Nash Equilibrium, bo		~ <u>-</u>	
II. The Nash Equilibrium is a d	-		
III. The Nash Equilibrium is the	e only outcome that is	s not Pareto efficient	
A. Only I B. I and II C. I at	nd III D. I, II and	III	
			8 D
9. (3 points) Consider an economy we must be true?	vith only two goods, w	heat and milk. Which	of the following statements
A. The income effect increases m B. The substitution effect increas	-	-	

C. Both goods are normalD. At least one good is normal

9. **D**

Na	ne: Section: TA: Page 4 of 14
10.	(3 points) Assume that you can either spend your income on apples or bananas, and that you only consume these two goods. Suppose that bananas are an inferior good and that apples are a normal good. If there is an increase in the price of bananas, which of the following statements is correct? A. The substitution effect will lead to a decrease in the consumption of apples B. The income effect will lead to an increase in the consumption of bananas C. If bananas are a Giffen good, the substitution and income effect combined will lead to an overall decrease in the consumption of bananas D. If bananas are an ordinary good, the substitution and income effect will lead to an overall increase in the consumption of bananas
	in the consumption of bananas E. None of the above
	10 B
11.	(3 points) The market for for warehouse workers in Amazonland is perfectly competitive, with a demand $w = 10-L$ and a supply $w = 1+2L$, where L is in thousands of workers and w in dollars. The government of Amazonland sets a minimum wage of \$6 per worker. What wage per worker will a warehouse owner pay? A. \$3 B. \$6 C. \$7 D. \$8
	11. <u>C</u>
12.	(3 points) A monopsonistic labor market is currently in equilibrium. Suppose that the government implements a minimum wage above the monopsony equilibrium wage level. Which of the following outcomes is/are possible? I. Employment increases II. Employment decreases III. Employment remains the same
	A. Only I B. Only II C. II and III D. I and III E. All of the above
	12. <u>E</u>
13.	(3 points) People in an economy can produce bicycles. Suppose leisure is a normal good. A decrease in retirement age will the unemployment level and the quantity of bicycles sold. Here we compare the new equilibrium with the old one.
	A. decrease; decrease B. increase; decrease C. not change; decrease D. decrease; increase E. increase; increase F. not change; increase
	13. <u>C</u>
14.	(3 points) Which of the following must reflect a move toward a more equal distribution of income?
-•	I. The gini coefficient increases by 10%
	II. A policy that decreases every citizen's income tax by 1%
	III. A non taxable transfer of \$1,000 from the government to every household
	A. None of the above B. Only I C. Only II D. Only III E. I and II F. II and III G. I, II and III
	14. A or D

Short Answer Questions (61 points total)

To get any point you must show your work.

- 15. Consider the market for labor underlying the candy manufacturing industry in the city of Philadelphia. Assume that the labor market is perfectly competitive, with a downward sloping demand and an upward sloping supply. The labor supply is given by Supply: w = L + 2, where w is the wage per hour worked and L is the number of employees in thousands. The marginal product of labor is given by $MP_L = 10 0.5L$. The market for candies is in equilibrium and the price of a candy is \$2.
 - (a) Based on the information given, can leisure be a normal good? Explain.

Solution: The supply of labor is upward sloping, which is consistent with leisure being a normal good, as long as the (market) participation effect and the (individual) substitution effect dominate the (individual) income effect.

(b) Find the equilibrium wage and the level of employment. Is there unemployment? If yes, how many people? Is the market outcome efficient? Explain why or why not.

Solution: Demand for labor is $w = MRP = VMP_L = P \times MP_L = 2 \times (10 - 0.5L) = 20 - L$. Solving the standard demand supply problem yields $L^* = 9$ and $w^* = 11$. There is no unemployment. The market outcome is efficient because MB = MC at the equilibrium.

(c) The demand for candies goes up. How does this change in the market for candies affect the underlying labor market? Describe the change in words (more space on the next page), and show it on the graphs below. What happens to equilibrium wage, employment, and unemployment? We do not expect a numerical answer.

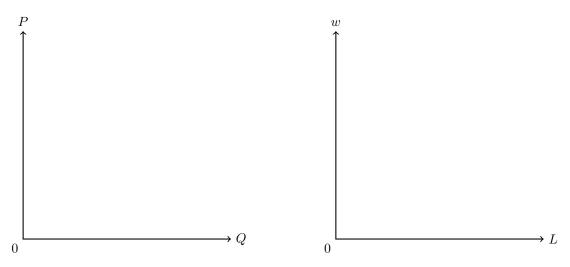
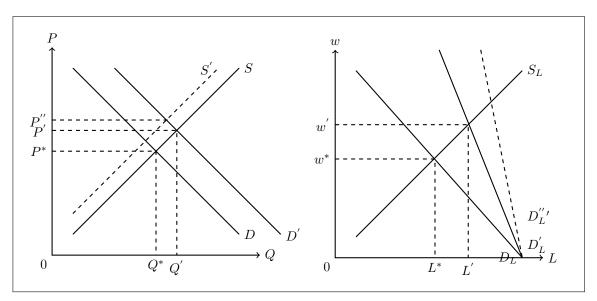


Figure 1: Market for candies

Figure 2: Market for candy workers


Solution: Demand of candies shifts out, which leads to a higher price for candies. The higher price for candies leads to demand for labor rotating clockwise about the intercept on the labor axis, leading to higher equilibrium wage and employment. There was and is no unemployment.

TA:

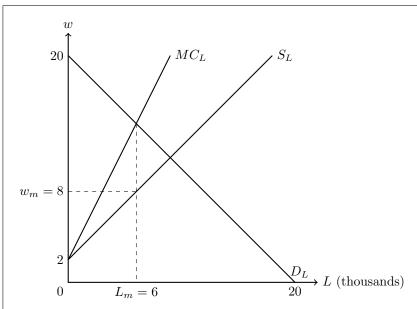


Now and for the remainder of the question, suppose that the market for candy manufacturing workers is actually composed of a single employer (a monopsony). Suppose that the labor supply and demand are still the same as in part (b), which yields the following marginal cost of labor: $MC_L = 2L + 2$.

(d) On the graph below, draw the demand, supply and marginal cost of labor in such a case. Make sure to label all intercepts. Explain why the marginal cost of labor is higher than the supply for labor.



Solution:



 MC_L is higher than supply because to hire one extra unit of worker, the wage of all previous workers needs to go up.

(e) Find the monopsony wage w_m and level of employment L_m , and label them on the graph in part (d). What is the unemployment level? Show your work.

Solution: Equating MC_L to Demand we get 2L + 2 = 20 - L, yields $L_m = 6$ and plugging L_m into the supply of labor we get $w_m = 8$. No unemployment.

(f) Realizing that the workers' wage is too low under the monopsony, the government is considering imposing a minimum wage at w = 10. With that minimum wage, what would be the employment level, the wage, and the unemployment level? Would that minimum wage make workers better off (compared to part(e))?

Solution: We find employment using the supply equation: w = L + 2, with w = 10. So the employment level would be L = 8. The wage would be w = 10. No unemployment. Higher employment and higher wage would make workers better off.

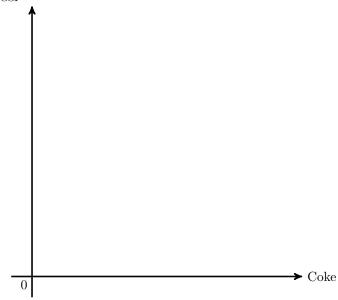
(g) Seeing the government imposition of the minimum wage, the representative of candy manufacturing workers says: "although I am happy with this minimum wage, in a monopsony workers always benefit from an increase in the minimum wage". Do you agree or disagree with this statement? Why or why not?

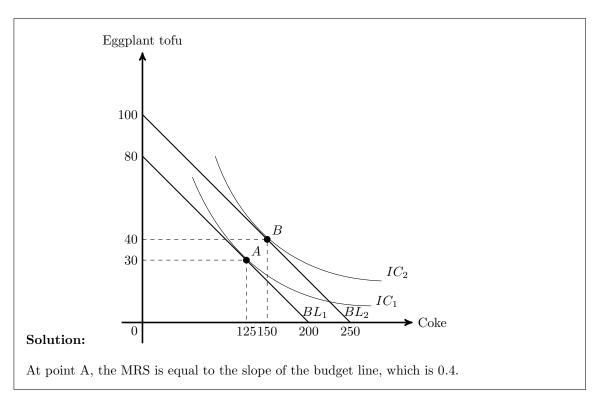
Solution: In a monopsony, an increase in the minimum wage does not systematically benefit workers, depending on its impact on employment. As long as the minimum wage is higher than the monopoly wage w_m but lower than the competitive wage (here equal to 11, from the interesection of S_L and D_L), an increase in the minimum wage unambiguously makes workers better off as it increases their wage and the level of employment. But if it increases above 11 the competitive wage, an increase in the minimum wage starts reducing employment and

creating unemployment, so it becomes unclear whether workers are better off. Moreover, if the minimum wage increases above the highest wage at which the monopsonist is willing to hire L_m workers (here equal to 14, from the intersection of MC_L and D_L), a minimum wage leads to even less employement than no minimum wage.

- 16. Assa loves Chinese food and only goes to the food truck Yuekee. He spends \$400 on eggplant tofu and coke every month. Each serving of eggplant tofu costs \$5 dollars and a can of coke sells at \$2.
 - (a) Suppose Assa buys 125 cans of coke every month.
 - Draw a graph with his budget line and label it BL_1 . Make sure to label intercepts.
 - Draw a standard indifference curve consistent with Assa's choice and label it IC_1 .
 - \bullet Label Assa's optimal consumption point A on the graph. Make sure to label A's coordinates.
 - What is the marginal rate of substitution (MRS) at point A?

Eggplant tofu





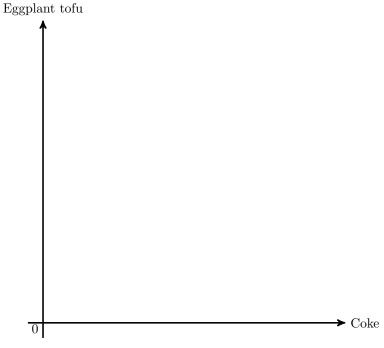
- (b) The new government realizes that university students are important and passes a bill to reduce the tax on students' wages. Now Assa has \$500 to spend at Yuekee and consumes 150 cans of coke.
 - i. Draw the new budget line on the graph from part (a), and label it BL_2 . Label intercepts.
 - Draw a standard indifference curve consistent with Assa's choice and label it IC_2 .
 - Label the new consumption point B on the graph. Make sure to label B's coordinates.

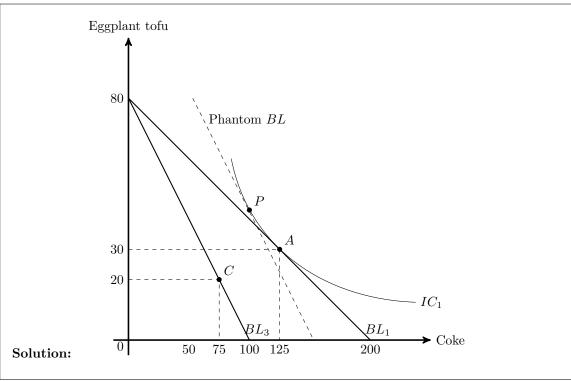
Solution: See graph in part (a)

ii. Consider the impact of the bill on Assa's consumption of coke and eggplant tofu. Is the income effect greater or smaller than the substitution effect? Determine whether each of these goods is a normal or an inferior good for Assa. Explain.

Solution: Since the price ratio stays the same (only the income changes), there is no substitution effect, there is only an income effect, which increases his consumption of eggplant tofu and coke. Therefore eggplant tofu and coke are both normal goods for Assa.

- (c) Assume that the bill is repealed, so Assa is back to his initial budget of \$400 and his budget line BL_1 . Moreover, Pennsylvania passes a tax on soft drinks which increases the price of coke from \$2 to \$4. As a result, Assa now consumes 75 cans of coke. On the graph below:
 - Draw BL_1 , label point A and draw IC_1 as in part (a).
 - Draw the new budget line after the price change. Label it BL_3 . Make sure to label intercepts.
 - \bullet Label the new consumption point C on the graph. Make sure to label coordinates.





- (d) Let us decompose the change in consumption into substitution effect (SE) and income effect (IE).
 - What is the substitution effect of the increase in the price of coke on Assa's consumption of coke and eggplant tofu? Use words. We do not expect a graphical answer.

Solution: With the substitution effect the consumption of coke decreases and the consumption of eggplant tofu increases.

• Using your answer to part (b)ii., what is the income effect of the increase in the price of coke on Assa's consumption of coke and eggplant tofu? Use words. We do not expect a graphical answer.

Solution: Both goods are normal, so with the income effect the consumption of coke decreases and the consumption of eggplant tofu decreases.

• On the graph from part (c), draw a "phantom" budget line and place a "phantom" consumption point that would capture the distinction between susbtitution and income effect, consistently with your answer to parts (d)i and (d)ii. Clearly label this point P.

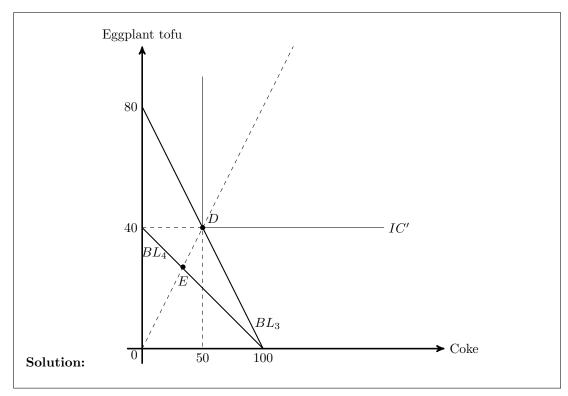
Solution: See graph in part (c). The phantom budget line (dashed) must be parallel to BL_3 and tangent to IC_1 . The phantom point P must have an X-coordinate smaller than A's and larger than C's, and a Y-coordinate larger than A's and larger than C's.

- (e) Now assume that eggplant to u and coke become perfect complements for Assa. Assa's budget is \$400 and prices are \$5/serving of eggplant to u and \$4/can of coke, so his budget line is BL_3 .
 - i. Assume that Assa's optimal consumption point is D, shown on the graph below. Draw Assa's budget line BL_3 and the corresponding indifference curve IC'.

Eggplant tofu

40 ---
D

Coke



ii. Suppose the price of eggplant to fu increases to \$10/serving. On the graph from part (e)ii., show Assa's new budget line BL_4 , and his new consumption bundle E. Where would the phantom point P be on the graph, in relation to point D and/or E? Explain. We do not expect you to graph substitution and income effect in this part.

Solution: See graph from part (e)i. With perfect complements, there is no substitution effect, so point P would be at the same location as point D.

17. Rick and Morty, the only inhabitants of Planet Earth, have found intergalactic security drones that can guard their house from any threats. Their individual marginal benefits (MB) are given by:

• Rick: MB = 30 - 3Q


• Morty: MB = 50 - 2Q

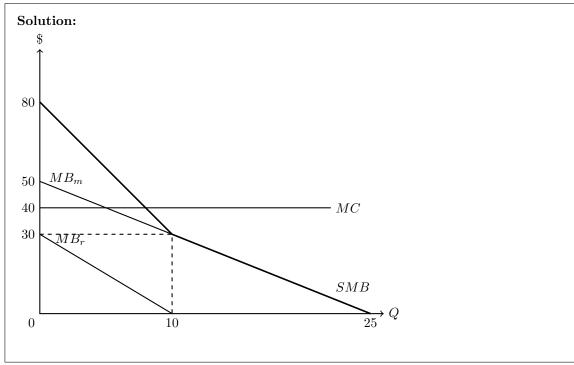
The cost of producing each drone is constant at MC = \$40.

(a) State and explain the two characteristics of a public good.

Solution: Non-excludable: Very difficult or impossible to prevent one individual from using a good given that another individual purchased the good. Non-rival: Consumption by one individual does not affect consumption by another individual.

(b) On the graph below, draw the marginal cost MC, as well as Rick's and Morty's marginal benefits. Label Rick's MB_r and Morty's MB_m . Make sure to label all intercepts.





(c) How many drones would each of them produce individually?

Solution: Each will produce at the point where his individual MB intersects MC:

• Rick: 0

• Morty: 5

(d) The objective in this part is to find the socially efficient quantity of drones.

i. Find the combined (social) marginal benefit SMB of Rick and Morty for three different quantities: $Q_1 = 5$, $Q_2 = 10$, $Q_3 = 15$.

Solution:

- For $Q_1 = 5$, $SMB = MB_r + MB_m = 80 5Q_1 = 55$.
- For $Q_2 = 10$, $SMB = MB_m = 50 2Q_2 = 30$.
- For $Q_3 = 15$, $SMB = 50 2Q_3 = 20$.
- ii. Using your reasoning from part (c)i., draw the social marginal benefit from drones on the graph from part (b) and label it *SMB*. Make sure to label the intercepts.

Solution: See part (b): Y-intercept = 80; X- intercept = 25; Kink at (10, 30)

iii. What is the socially efficient quantity of drones?

Solution: The socially efficient quantity is such that $SMB = MC \Leftrightarrow 80 - 5Q^* = 40 \Rightarrow Q^* = 8$

(e) Now, suppose that the production of security drones is privatized: Gearhead Inc. becomes a monopoly in the production of security drones, facing a market demand equal to the SMB you found in part (d)ii., and producing at the marginal cost MC = \$40. How many drones will Gearhead Inc produce? Is this market efficient? Explain.

Solution: The firm's marginal revenue is MR = 80 - 10Q, so it intersects the MC for $Q = 4 < Q^*$. The monopoly will produce less than the socially efficient quantity, so the market is inefficient and the monopoly creates a deadweight loss.